
PressLock

Pallet Rack Decking

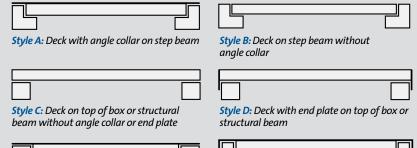


PressLock Pallet Rack Decking offers a high percentage open area and flush top design to allow storage items to slide on and off with ease.

Decking Features & Benefits:

- Manufactured from carbon steel
- High load capacity for strength & stability to avoid deck failure
- Uniform strength across entire deck
- Simple drop in installation
- Open mesh promotes air, light & water penetration
- Open mesh provides quick visible inventory checks
- Flush top design for smooth surface
- Galvanized finish available
- Variety of durable attractive powder coat colors available to compliment rack color

PressLock Pallet Rack Decking has maximum visibility and open air design for light, air and water for maximum sprinkler system performance.



Style E: Deck with angle collar on top of box or structural beam

Style F: Deck with waterfall end plate on

top of on step beam



PressLock

Pallet Rack Decking

Tight mesh configurations available to accommodate point loads and ideal for use with smaller products.


Deck Selection Chart:

Product No.	Stand. Size W x D	Load Capacity	Weight	Mesh Opening	Open Area
DPL14-4636	46" x 36"	6,000 lbs.	65 lbs.	1-5/16" x 7/8"	83%
DPL14-4642	46" x 42"	5,000 lbs.	75 lbs.	1-5/16" x 7/8"	83%
DPL14-4648	46" x 48"	4,500 lbs.	86 lbs.	1-5/16" x 7/8"	84%
DPL07-4636	46" x 36"	6,000 lbs.	78 lbs.	1-5/16" x 7/16"	75%
DPL07-4642	46" x 42"	5,000 lbs.	91 lbs.	1-5/16" x 7/16"	75%
DPL07-4648	46" x 48"	4,500 lbs.	104 lbs.	1-5/16" x 7/16"	76%

Load capacity based on uniform distributed loading. For point loading consult with factory.



Our standard pallet rack decking is 1-5/16" center to center on the main bearing bars and either 7/16" or 7/8" center to center on the cross bars. The material is 1-5/8" deep.



Decking Option Info:

- Custom sizes and meshes available.
- Heavier capacities available
- 12 and 14 gauge construction

21PL7 S158 Close Mesh - Manufacturer part number (left)









